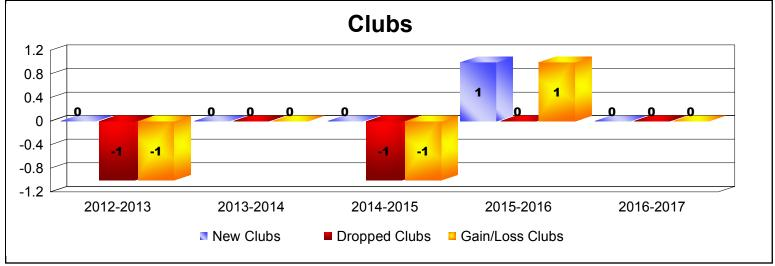
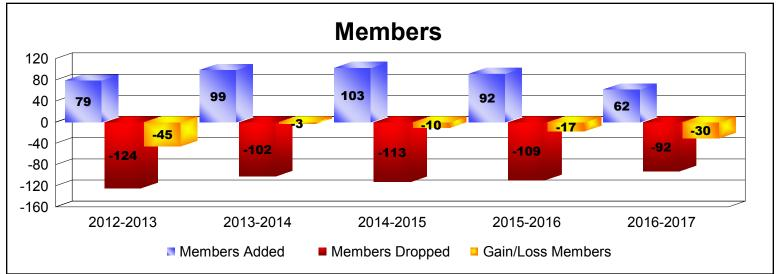
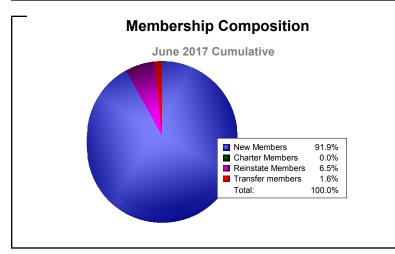
District 6 C

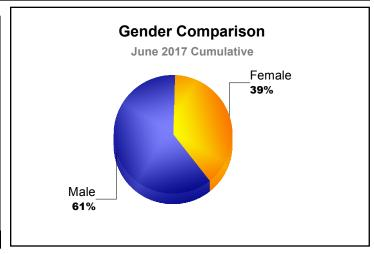
As of June 2017 Cumulative

Year	New Clubs	Dropped Clubs	Gain/ Loss Clubs	New Members	Charter Members	Reinstate Members	Transfer Members	Total Member Added	Total Members Dropped	Gain/ Loss Members
2012-2013	0	-1	-1	69	2	1	7	79	-124	-45
2013-2014	0	0	0	93	0	2	4	99	-102	-3
2014-2015	0	-1	-1	98	0	2	3	103	-113	-10
2015-2016	1	0	1	61	23	2	6	92	-109	-17
2016-2017	0	0	0	57	0	4	1	62	-92	-30
Average	0	0	0	76	5	2	4	87	-108	-21









MBR0065 Page 1 of 1 7/21/2017 12:52:26PM